5 YEAR RESULTS



CLIENT RESULTS

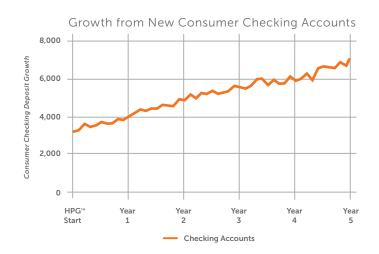


HIGH PERFORMANCE GROWTH (HPG™) STRATEGY RESULTS SINCE KICKOFF

CONSUMER CHECKING PORTFOLIO GROWTH

3,746 CONSUMER CHECKING PORTFOLIO GROWTH

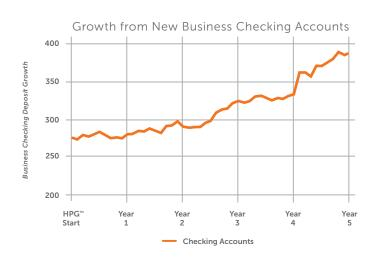
\$11.5 MILLION IN NET NEW CONSUMER CHECKING DEPOSITS



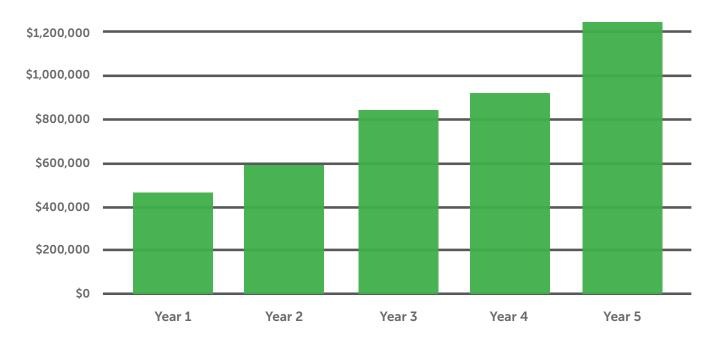
BUSINESS CHECKING PORTFOLIO GROWTH

112 BUSINESS CHECKING PORTFOLIO GROWTH

\$2.4 MILLION IN NET NEW BUSINESS DEPOSITS



FDIC: Service Charges on Deposit Accounts



Overall Asset Growth

\$126M Before HPG™ Strategy \$212M After Year 5 of HPG™ Strategy

YOUR BANK CAN ACHIEVE THESE RESULTS. WE CAN SHOW YOU HOW.

